Weighted Krippendorff's alpha is a more reliable metrics for multicoders ordinal annotations: experimental studies on emotion, opinion and coreference annotation

Jean-Yves Antoine

Université François Rabelais de Tours, LI (EA 6300) Blois, France

Jean-Yves.Antoine@univ-tours.fr

Jeanne Villaneau

Université Européenne de Bretagne, IRISA Lorient, France

Jeanne.Villaneau@univ-ubs.fr

Anaïs Lefeuvre

Université François Rabelais de Tours, LI (EA 6300) Blois, France

anais.lefeuvre@univ-tours.fr

Abstract

The question of data reliability is of first importance to assess the quality of manually annotated corpora. Although Cohen's k is the prevailing reliability measure used in NLP, alternative statistics have been proposed. This paper presents an experimental study with four measures (Cohen's κ , Scott's π , binary and weighted Krippendorff's α) on three tasks: emotion, opinion and coreference annotation. The reported studies investigate the factors of influence (annotator bias, category prevalence, number of coders, number of categories) that should affect reliability estimation. Results show that the use of a weighted measure restricts this influence on ordinal annotations. They suggest that weighted α is the most reliable metrics for such an annotation scheme.

1 Introduction

The newly intensive use of machine learning techniques as well as the need of evaluation data has led Natural Language Processing (NLP) to develop large annotated corpora. The interest for such enriched language resources has reached domains (semantics, pragmatics, affective computing) where the annotation process is highly affected by the coders subjectivity. The reliability of the resulting annotations must be trusted by measures that assess the inter-coders agreement. While medecine, psychology, and more generally content analysis, have considered for years the issue of data reliability, NLP has only investigated this question from the mid 1990s. The influential work of Carletta (1996) has led the κ statistic (Cohen, 1960) to become the prevailing standard for measuring the reliability of corpus annotation. Many studies have however questioned the limitations of the κ statistic and have proposed alternative measures of reliability. Krippendorff claims that "popularity of κ notwithstanding, Cohen's kis simply unsuitable as

a measure of the reliability of data" in a paper presenting his α coefficient (Krippendorff, 2008).

Except for some rare but noticeable studies (Arstein and Poesio, 2005), most of these critical works restrict to theoretical issues about chance agreement estimation or limitations due to various statistical biases (Arstein and Poesio, 2008). On the opposite, this paper investigates experimentally these questions on three different tasks: emotion, opinion and coreference annotation. Four measures of reliability will be considered: Cohen's κ (Cohen, 1960), Scott's π (Scott, 1955) and two measures of Krippendorff's α (Krippendorff, 2004) with different distance.

Section 2 gives a comprehensive presentation of these metrics. Section 3 details the potential methodological biases that should affect the reliability estimation. In section 4, we explain the methodology we followed for this study. Lastly, experimental results are presented in section 5.

2 Reliability measures

Any reliability measure considers the most pertinent criterion to estimate data reliability to be reproducibility. Reproducibility can be estimated by observing the agreement among independent annotators (Krippendorff, 2004): the more the coders agree on the data they have produced, the more their annotations are likely to be reproduced by any other set of coders.

Pure observed agreement is not considered as a good estimator since it does not give any account to the amount of chance that yields to this agreement. For instance, a restricted number of coding categories should favor chance agreement. What must be estimated is the proportion of observed agreement beyond the one that is expected by chance:

(1) Measure =
$$\frac{A_o - A_e}{1 - A_e}$$

where A_o is the observed agreement between coders and A_e is an estimation of the possible chance agreement. Reliability metrics differ by the way they estimate this chance agreement.

Cohen's k (Cohen, 1960) defines chance as the statistical independence of the use of coding categories by the annotators. It postulates that chance annotation is governed by prior distributions that are specific to each coder (annotator bias). κ was originally developed for two coders and nominal data. (Davies and Fleiss, 1982) has proposed a generalization to any number of coders, while (Cohen, 1968) has defined a weighted version of the κ measure that fulfils better the need of reliability estimation for ordinal annotations: the disagreement between two ordinal annotations is no more binary, but depends on a Euclidian distance. This weighted generalization restricts however to a two coders scheme (Artstein and Poesio, 2008): a weighted version of the multi-coders K statistics is still missing.

Unlike Cohen's κ , Scott's π (Scott, 1955) does not aim at modelling annotator bias. It defines chance as the statistical independence of the data and the set of coding categories, independently from the coders. It considers therefore the annotation process and not the behaviour of the annotators. Scott's original proposal concerned only two coders. (Fleiss 1971) gave a generalisation of the statistics to any number of coders through a measure of pairwise agreement.

Krippendorff's \alpha (Krippendorff, 2004) considers chance independently from coders like Scott's π , but data reliability is estimated depending on disagreement instead of agreement:

(2) Alpha =
$$\frac{D_e - D_o}{D_e}$$

where D_o is the observed disagreement between coders and D_e is an estimation of the possible chance disagreement. Another original aspect of this metrics is to allow disagreement estimation between two categories through any distance measure. This implies that α handles directly any number of coders and any kind of annotation (nominal or ordinal coding scheme). In this paper, we will consider the α statistics with a binary as well as a Euclidian distance, in order to assess separately the influence of the distance measure and the metrics by itself.

3 Quality criteria for reliability metrics

There is an abundant literature about the criteria of quality a reliability measure should satisfy

(Hayes, 2007). These works emphasize on two important points:

- A trustworthy measure should provide stable results: measures must be reasonably independent of any factor of influence.
- The magnitude of the measure must be interpreted in terms of absolute level of reliability: the statistics must come up with trustworthy reliability thresholds.

These questions have mainly been investigated from a theoretical point of view. This section summarizes the main conclusions that should be drawn from these critical studies.

3.1 Annotator bias and number of coders

Annotator bias refers to the influence of the idiosyncratic behavior of the coders. It can be estimated by a bias index which measures the extent to which the distribution of categories differs from one coder's annotation to another (Sim and Wright, 2005). Annotator bias has an influence on the magnitude of the reliability measures (Feinstein and Cicchetti,1990). Besides, it concerns the invariance of the measures to the permutation or selection of annotators but also to the number of coders. A review of the literature shows that theoretical studies on annotator bias are not convergent. In particular, opposite arguments have been proposed concerning Cohen's κ (Di Eugenio and Glass 2004, Arstein and Poesio 2008, Hayes, 2007). This is why we have carried on experiments that investigate:

- to what extent measures depend on the selection of a specific set of coders (§ 5.3),
- to what extent the stability of the measures depends on the number of coders (§ 5.4). Arstein and Poesio (2005) have shown that the greater the number of coders is, the lower the annotator bias decreases. Our aim is to go further this conclusion: we will study whether one measure needs fewer coders than another one to converge towards an acceptable annotator bias.

3.2 Category prevalence

Prevalence refers to the influence on reliability estimation of a coding category under which a disproportionate amount of annotated data falls. It can be estimated by a prevalence index which measures the frequency differences of categories on cases where the coders agree (Sim and Wright, 2005). When the prevalence index is

high, chance-corrected measures are spuriously reduced since chance agreement is higher in this situation (Brennan and Sliman, 1992; Di Eugenio and Glass, 2004). This yields some authors to propose corrected coefficients like the PABAK measure (Byrt and al., 1993), which is a prevalence adjusted and annotator bias adjusted version of Cohen's κ . The influence of prevalence will not be investigated here, since no category is significantly prevalent in our data.

3.3 Number of coding categories

The number of coding categories has an influence on the reliability measures magnitude: the larger the number of categories is, the less the coders have a chance to agree. Even if this decrease should concern chance agreement too, lower reliability estimations are observed with high numbers of categories (Brenner and Kliebsch, 1996). This paper investigates this influence by comparing reliability values obtained with a 3-categories and a 5-categories coding scheme applied on the same data (see § 5.1).

3.4 Interpreting the magnitude of measures in terms of effective reliability

One last question concerns the interpretation of the reliability measures magnitude. It has been particularly investigated with Cohen's κ . Carletta (1996) advocates 0.8 to be a threshold of good reliability, while a value between 0.67 and 0.8 is considered sufficient to allow tentative conclusion to be drawn. On the opposite, Krippendorff (2004b) claims that this 0.67 cutoff is a pretty low standard while Neuendorf (2002) supports an even more restrictive interpretation.

Thus, the definition of relevant levels of reliability remains an open problem. We will see how our experiments should draw a methodological framework to answer this crucial issue.

4 Experiments: methodology

4.1 Introduction

We have conducted experiments on three different annotation tasks in order to guarantee an appreciable generality of our findings. The first two experiments correspond to an ordinal annotation. They concern the affective dimension of language (emotion and opinion annotation). They have been conducted with naïve coders to preserve the spontaneity of judgment which is searched for in affective computing.

The third experiment concerns coreference annotation. It is a nominal annotation that has

been designed to be used as a comparison with the previous ordinal annotations tasks.

The corresponding annotated corpora are available (TestAccord database) on the french Parole_Publique¹ corpus repository under a CC-BY-SA Creative Commons licence.

4.2 Emotion corpus

Emotion annotation consists in adding emotional information to written messages or speech transcripts. There is no real consensus about how an emotion has to be described in an annotation scheme. Two main approaches can be found in the literature. On the one hand, emotions are coded by affective modalities (Scherer, 2005), among which sadness, disgust, enjoyment, fear, surprise and anger are the most usual (Ekman, 1999; Cowie and Cornelius, 2003). On the other hand, an ordinal classification in a multidimensional space is considered. Several dimensions have been proposed among which three are prevailing (Russell, 1980): valence, intensity and activation. Activation distinguishes passive from active emotional states. Valence describes whether the emotional state conveyed by the text is positive, negative or neutral. Lastly, intensity describes the level of emotion conveyed.

Whatever the approach, low to moderate interannotator agreements are observed, what explains that reference annotation must be achieved through a majority vote with a significant number of coders (Schuller and al. 2009). Inter-coder agreement is particularly low when emotions are coded into modalities (Devillers and al., 2005; Callejas and Lopez-Cozar, 2008). This is why this study focuses on an ordinal annotation.

Our works on emotion detection (Le Tallec and al., 2011) deal with a specific context: affective robotics. We consider an affective multimodal interaction between hospitalized children and a companion robot. Consequently, this experiment will concern a child-dedicated corpus. Although many works already focused on child language (MacWhinney, 2000), no emotional child corpus is currently available in French, our studied language. We have decided to create a little corpus (230 sentences) of fairy tales, which are regularly used in works related to child affect analysis (Alm and al., 2005; Volkova and al., 2010). The selected texts come from modern fairy tales (Vassallo, 2004; Vanderheyden, 1995) which present the interest of being quite confidential. This guarantees that the coders discover

¹ www.info.univ-tours.fr/~antoine/parole_publique

the text during the annotation. We asked 25 subjects to characterize the emotional value conveyed by every sentence through a 5-items scale of values, ranging from *very negative* to *very positive*.

As shown on Table 1, this affective scale encompasses *valence* and *intensity* dimensions. It enables to compare without methodological bias an annotation with 3 coding categories (*valence*: negative, positive, neutral) and the original 5-categories (*valence+intensity*) annotation.

A preliminary experiment showed us that children meet difficulties to handle a 5-values emotional scale. This is why the annotation was conducted on the fairy tales corpus with adults (11 men/14 women; average age: 31.6 years). All the coders have a superior level of education (at least, high-school diploma), they did not know each other and worked separately during the annotation task. Only four of them had a prior experience in corpus annotation.

Value	Meaning	Valence / Polarity	Intensity / Strength
-2	very negative	negative	strong
-1	moderately negative	negative	moderate
0	no emotion	neutral	none
1	moderately positive	positive	moderate
2	very positive	positive	strong

Table 1. emotion or opinion annotation schemes

The coders were not trained but were given precise annotation guidelines providing some explanations and examples on the emotional values they had to use. They achieved the annotation once, without any restriction on time. They had to rely on their own judgment, without considering any additional information. Sentences were given in a random order to investigate an out-of-context perception of emotion. We conducted a second experiment where the order of the sentences followed the original fairy tale, in order to study the influence of the discourse context. The criterion of data significance – at least five chance agreements per category - proposed by (Krippendorff, 2004) is greatly satisfied for the valence annotation (3 categories). It is approached on the complete annotation where we can assure 4 chance agreements per category.

4.3 Opinion corpus

The second experiment concerns opinion annotation. Emotion detection can be related to a

certain extent, with opinion mining (or sentiment analysis), whose aim is to detect the attitude of people in the texts they produce. A basic task in opinion mining consists in classifying the polarity of a given text, which should be either a sentence (Wilson and al., 2005), a speech turn or a complete document (Turney, 2002). *Polarity* plays the same role as valence does for affect analysis: it describes whether the expressed judgment is positive, negative, or neutral. One should also characterize the *sentiment strength* (Thelwall and al., 2010). This feature can be related to the notion of *intensity* used in emotional annotation. Both *polarity* and *sentiment strength* are considered in our annotation task.

This experiment has been carried out on a corpus of film reviews. The reviews were relatively short texts written by ordinary people on dedicated French websites (www.senscritique.com and www.allocine.fr). They concerned the same French movie. The corpus contains 183 sentences. Its annotation was conducted by the 25 previous subjects. The methodology is identical to the emotion annotation task. The subjects were asked to qualify the opinion that was conveyed by every sentence of the reviews by means of the same scale of values (Table 1). This scale encompasses this time the polarity and sentiment strength dimensions. Once again, the sentences were given in a random order and contextual order respectively. The criterion of data significance is satisfied here too.

On both annotations, experiments with the random or the contextual order give similar results. Results from the contextual annotation will be given only when necessary.

4.4 Coreference corpus

The last experiment concerns coreference annotation. We have developed an annotated corpus (ANCOR) which clusters various types of spontaneous and conversational speech. With a total of 488,000 lexical units, it is one of the largest coreference corpora dedicated to spoken language (Muzerelle and al. 2014). Its annotation was split into three successive phases:

- Entity mentions marking,
- Referential relations marking,
- Referential relations characterization

The experiment described in this paper concerns the characterization of the referential relations. This nominal annotation consists in classifying relations among five different types:

- *Direct coreference* (*DIR*) Coreferent mentions are NPs with same lexical heads.
- *Indirect coreference (IND)* These mentions are NPs with distinct lexical heads.
- *Pronominal anaphora (PRO)* The subsequent coreferent mention is a pronoun.
- *Bridging anaphora* (*BRI*) The subsequent mention does not refer to its antecedent but depends on it for its referential interpretation (example: meronymy).
- Bridging pronominal anaphora (BPA) Bridging anaphora where the subsequent mention is a pronoun. This type emphasizes metonymies (example: Avoid Central Hostel... they are unpleasant)

The subjects (3 men / 6 women) were adult people (average age: 41.2 years) with a high proficiency in linguistics (researchers in NLP or corpus linguistics). They know each other but worked separately during the annotation, without any restriction on time. They are considered as experts since they participated to the definition of the annotation guide. The study was conducted on an extract of 10 dialogues, representing 384 relations. Krippendorff's (2004) criterion of significance is therefore satisfied here too.

4.5 Reliability measures

The experiments have been conducted with four chance-balanced reliability measures²:

- *Multi-\kappa*: multiple coders/binary distance Cohen's κ (Davies and Fleiss, 1982),
- *Multi-\pi*: multiple coders/binary distance Scott's π (Fleiss, 1971),
- α_b : Krippendorff's α with binary distance,
- α : standard Krippendorff's α with a 1-dimension Euclidian distance.

The use of Euclidian distance is unfounded on coreference which handles a nominal annotation. Thus, α will not be computed on this last corpus.

5 Results

5.1 Influence of the number of categories

Our affective coding scheme enables a direct comparison between a 3-classes (*valence* or *polarity*) and a 5-classes annotation. The 3-classes scheme clusters the coding categories with the same valence or polarity. For instance $\{-2,-1\}$ negative values are clustered in the same category which receive the index 1. For the computation of the weighted α , the distance between negative (-1) and positive (1) classes will be equal to 2. Table 2 presents the reliability measures observed on all of the corpora.

Corpus	Emotion (fairy tales)				
Metric	М-к	Μ-π	$\alpha_{\rm b}$	α	
3-classes	0.41	0.41	0.41	0.57	
5-classes	0.29	0.29	0.29	0.57	
Abs. diff.	0.12	0.12	0.12	0.0	
Corpus	Opinion (film reviews)				
Metric	M-ĸ	Μ-π	$\alpha_{\rm b}$	α	
3-classes	0.58	0.58	0.58	0.75	
5-classes	0.45	0.45	0.45	0.80	
Abs. diff.	0.13	0.13	0.13	0.05	
Corpus	Coreference (spoken dialogues)				
Metric	М-к	Μ-π	$\alpha_{\rm b}$	α	
5-classes	0.69	0.69	0.69	n.s.	

Table 2. Reliability measures: emotion and opinion random annotation as well as coreference annotation

Several general conclusions can be drawn from these figures. At first, low inter-coder agreements are observed on affective annotation, which is coherent with many other studies (Devillers and al., 2005; Callejas and Lopez-Cozar, 2008). Non-weighted metrics (multi- κ , multi- π , α_h) range from 0.29 to 0.58, depending on the annotation scheme. This confirms that these annotation tasks are prone to high subjectivity. Higher levels of agreement may have been obtained if the annotators were trained with supervision. As said before, this would have reduced the spontaneity of judgment. Furthermore, a comprehensive meta-analysis (Bayerl and Paul, 2011) has shown that no difference may be found on data reliability between experts and novices.

The reliability measures given by the weighted version of Krippendorff's α on the two affective tasks are significantly higher: α values range from 0.57 to 0.80, which suggests a rather sufficient reliability. These results are not an artifact. They come from better disagreement estimation. For instance, the difference between a positive

² Experiments were also conducted with Cronbach' α_c (Cronbach, 1951). This metrics is based on a correlation measure. Krippendorff (2009) considers soundly that correlation coefficients are inappropriate to estimate reliability. Our results show that α_c is systematically outperformed by the other metrics. In particular, it is highly dependent to coder bias. For instance we observed a relative standard deviation of α_c measures higher than 22% when measuring the influence of coders set permuation (§ 5.3, table 5). This observation discards Cronbach' α_c as a trustworthy measure.

and a negative annotation is more serious than between the positive and the neutral emotion, what a weighted metrics accounts for.

Satisfactory measures are found on the contrary on the coreference task (0.69 with every metric). This result was expected, since a large part of the annotation decisions are based on objective (syntactic or semantic) considerations.

Whatever the experiment you consider, *multi-* κ ; *multi-* π and α_b coefficients present very close values (identical until the 3rd decimal). A similar observation was made by (Arstein and Poesio, 2005) with 18 coders. This validates the theoretical hypothesis on the convergence of individual-distribution and single-distribution measures when the number of coders increases. Our experiments show that annotator bias is moderate with 25 coders when inter-coders agreement is rather low (affective tasks), while 9 coders are enough to guarantee a low annotator bias when data reliability is higher (coreference task).

Lastly, the comparison between the two annotation schemes (3 or 5 classes) in affective tasks provides some indications on the influence of the number of coding categories on reliability estimation³. As expected (see § 3.3), $multi-\kappa$, $multi-\pi$ and α_b values increase significantly when the number of classes decreases.

On the contrary, weighted α is significantly less affected by the increase of the number of categories. The α value remains unchanged on the emotional corpus and its variation restricts to 0.05 on the opinion task. It seems that the use of a Euclidian distance counterbalances the higher risk of disagreement when the number of categories grows. Such an independence of the number of coding categories is an interesting property for a reliability measure, which has never been reported as far as we know.

Metric	М-к	Μ-π	$\alpha_{\rm b}$	α
3-classes	0.61	0.61	0.61	0.78
5-classes	0.49	0.49	0.49	0.83
Abs. diff.	0.12	0.12	0.12	0.05

Table 3. Reliability measures with 3 and 5 annotation classes: opinion contextual annotation (film reviews).

Finally, Table 3 presents as an illustration the reliabilities measures we obtained with the contextual annotation of the opinion corpus. These

results are fully coherent with the previous ones. One should note in addition that reliability measures are significantly higher on these contextual annotations: the context of discourse helps the coders to qualify opinions more objectively.

5.2 Influence of prevalence

Table 4 presents the distribution of the annotations on the three corpora. (Devillers and al., 2005; Callejas and Lopez-Cozar, 2008) reported that more than 80% of the speech turns are classified as neutral in their emotional corpora. This prevalence was not found on our affective corpora. Positive annotations are nearly as frequent as the neutral ones on the emotion task. This observation is due to the deliberate emotional nature of fairy tales. Likewise, the neutral opinion is minority among the film reviews, which aim frequently at expressing pronounced judgments. Positive opinions are slightly majority on the opinion corpus but this prevalence is limited: it represents an increase of only 50% of frequency, by comparison with a uniform distribution.

Corpus	Emotion (fairy tales)					
5-classes	-2	-1	0	1	2	
Distribution	8%	17%	38%	23%	14%	
3-classes	Negative		neutral	Positive		
Distribution	25	5%	38%	37	37%	
Corpus	Opinion (film reviews)					
5-classes	-2	-1	0	1	2	
Distribution	15%	21%	14%	26%	25%	
3-classes	negative		neutral	positive		
Distribution	36	5%	14%	51%		
Corpus	Coreference (spoken dialogues)					
5-classes	DIR	IND	PRO	BRI	BPA	
Distribution	40%	7%	42%	10%	1%	

Table 4. Distribution of the coding categories

In the coreference corpus, two classes are highly dominant, but they are not prevalent alone. There is no indication in the literature that the prevalence of two balanced categories has a bias on data reliability measure. For all these reasons, we didn't investigate the influence of prevalence. Besides, relevant works are questioning the importance of the influence of prevalence on inter-coders agreement measures (Vach, 2005).

5.3 Influence of coders set permutation

"a coefficient for assessing the reliability of data must treat coders as interchangeable (Krippendorff, 2004b). We have studied the stability of reliability measures computed on *any* combination of 10 coders (among 25) on the affective corpora, and 4 coders (among 9) on the corefer-

³ The 3-classes coding scheme is a semantic reduction of the 5-classes one. One should wonder whether the same results can be observed with unrelated categories. (Chu-Ren *and al.*, 2002) shows indeed that expanding PoS tags with subcategories does not increase categorical ambiguity.

ence corpus. The influence of permutation is quantified by a measure of relative standard deviation (e.g. related to the average value) among the sets of coders (Table 5).

Corpus	Emotion (fairy tales)				
Metric	M-κ	Μ-π	$\alpha_{\rm b}$	α	
3-classes	7.4%	7.7%	7.6%	6.2%	
5-classes	9.0%	9.1%	9.1%	6.1%	
Corpus	Opinion (film reviews)				
3-classes	3.4%	3.3%	3.3%	2.6%	
5-classes	4.0%	4.0%	4.1%	1.7%	
Corpus	Coreference (spoken dialogues)				
5-classes	4.6%	4.6%	4.6%	n.c.	

Table 5. Relative standard deviation of measures on any independent sets of coders

Binary metrics do not differ on this criterion: $multi-\kappa$, $multi-\pi$ and α_b present very similar results. On the opposite, the benefit of a Euclidian distance of agreement is clear: α is significantly less influenced by coders set permutation.

5.4 Influence of the number of coders

A good way to limit annotator bias is to enroll an important number of annotators. This need is unfortunately contradictory with a restriction of annotation costs. The estimation of data reliability must thereby remain trustworthy with a minimal number of coders. As far as we know, there is no clear indication in the literature about the definition of such a minimal size.

We have conducted an experiment which investigates the influence of the number of coders on the relevancy of reliability estimation. Considering N annotations (N=25 for affective annotation and N=9 for coreference annotation), we compute all the possible reliability values with any subsets of S coders, S varying from 2 to N. As an estimation of the trustworthiness of the coefficients, the relative standard deviation of the reliability values is computed for every size S (Figures 1 to 3). The influence of the number of coders is obvious: detrimental standard deviations are found with small coders set sizes. This finding concerns above all multi- κ , multi- π and α_b, which present very close behaviors on all annotations. One the opposite, the weighted α coefficient converges significantly faster to a trustworthy reliability measure The comparison between α_b and α is enlightening. It shows again that the main benefit of Krippendorff's proposal results from its accounting for a weighted distance in a multi-coders ordinal annotation.

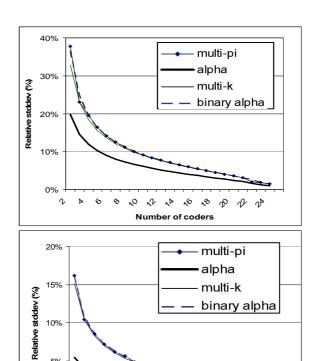


Figure 1. Relative standard deviation on any set of coders of a given size. 5-classes coding scheme. Emotion (top) and opinion (bottom) random annotation.

Number of coders

0 2

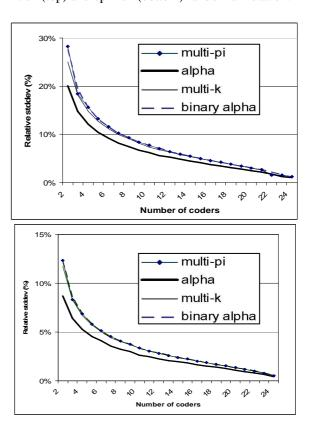


Figure 2. Relative standard deviation on any set of coders of a given size. 3-classes coding scheme. Emotion (top) and opinion (bottom) random annotation.

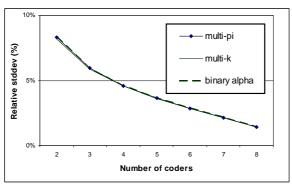


Figure 3. Relative st^d deviation of measures on any sets of coders for a given coders set size: coreference

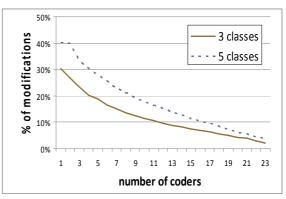
6 Conclusion and perspectives

Our experiments were conducted on various annotation tasks which assure a certain representativeness of our conclusions:

- Cohen's κ, Krippendorff's α and Scott's π provide close values when they use the same measure of disagreement.
- A convergence of these measures has been noticed in the literature when the number of coders is high. We observed it even on very restricted sets of annotators.
- The use of a weighted measure (Euclidian distance) has several benefits on ordinal data. It restricts the influence on reliability measure of both the number of categories and the number of coders. Unfortunately, Cohen's κ statistics cannot consider a weighted distance in a multi-coders framework contrary to Krippendorff's α.
- There is no benefit of using Krippendorff's α on nominal data, since a binary distance is mandatory on this situation.

To conclude, the main interest of Krippendorff's α is thus its ability to integrate any kind of distance. In light of our results, the weighted version of this coefficient must be preferred every time an ordinal annotation with multiple coders is considered.

Our experiments leave open an essential question: the objective definition of trustworthy thresholds of reliability. We propose to investigate this question in terms of expected modifications of the reference annotation. A majority vote is generally used as a gold standard to create this reference with multiple coders. As a preliminary experiment, we have compared our reference affective annotations (25 coders) with those obtained on any other included set of coders.



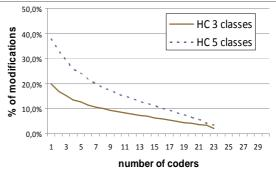


Figure 4. Average modifications of the reference according to the number of coders. Emotion annotation (top) and opinion annotation (bottom)

Figure 4 presents the average percentage of modifications of the reference according to the number of coders. We wonder to what extent these curves can be related to reliability measures. It seems indeed that the higher the measures are, the lower the modifications are too. For instance, almost all of the coefficients present higher or equal reliability values with 3 coding categories (Tables 2 & 3), which corresponds to lower levels of modifications on Figure 3. Likewise, reliability measures are higher on the opinion annotation, where we observe lower modifications of the reference.

As a result, we expect results like those presented on figure 4 to enable a direct interpretation of reliability measures. For instance, with a multi-κ values of 0.41, or a α_b value of 0.57 (Table 2, 3-classes emotion annotation), one should expect around 8% of errors on our reference annotation if 10 coders are considered. We plan to extend these experiments with simultated synthetic data to characterize precisely the relations between absolute reliability measures and expected confidence in the reference annotation. We expect to obtain with simulated annotation a sufficient variety of agreement to establish sound recommendations on data reliability thresholds. We intend to modify randomly human annotations to conduct this simulation.

References

- Cecilia Alm, Dan Roth, Richard Sproat. 2005. Emotions from Text: Machine Learning for Text-based Emotion Prediction, In *Proc. HLT&EMNLP'2005*. Vancouver, Canada. 579-586
- Ron Arstein and Masimo Poesio. 2008. Inter-Coder Agreement for Computational Linguistics. *Computational Linguistics*. 34(4):555-596.
- Ron Artstein and Massimo Poesio. 2005. Bias decreases in proportion to the number of annotators. In *Proceedings FG-MoL'2005*, 141:150, Edinburgh, UK.
- Petra Saskia Bayerl and Karsten Ingmar Paul, 2011. What Determines Inter-Coder Agreement in Manual Annotations? A Meta-Analytic Investigation . *Computational Linguistics*. 37(4), 699:725.
- Paul Brennan and Alan Silman. 1992. Statistical methods for assessing observer variability in clinical measures. *BMJ*, 304:1491-1494.
- Ted Byrt, Janet Bishop, John Carlin. 1993. Bias, prevalence and kappa. *Journal of Clinical Epidemiology*, 46:423-429.
- Hermann Brenner and Ulrike Kliebsch. 1996. Dependance of weighted kappa coefficients on the number of categories. *Epidemiology*. 7:199-202.
- Zoraida Callejas and Ramon Lopez-Cozar. 2008. Influence of contextual information in emotion annotation for spoken dialogue systems, *Speech Communication*, 50:416-433
- Jean Carletta. 1996. Assessing agreement on classification tasks: the Kappa statistic. *Computational Linguistics*, 22(2):249-254
- Jacob Cohen. 1960. A coefficient of agreement for nominal scales. *Educational and Psychological Measurement*, 20:37-46.
- Jacob Cohen. 1968. Weighted kappa: nominal scale agreement with provision for scaled disagreement or partial credit. *Psychol. Bulletin*, 70(4):213–220
- Roddy Cowie and Randolph Cornelius. 2003. Describing the emotional states that are expressed in speech. *Speech Communication*. 40:5-32.
- Lee J. Cronbach. 1951. Coefficient alpha and the internal structure of tests. *Psychometrica*. 16:297-334
- Laurence Devillers, Laurence Vidrascu, Lori Lamel. 2005. Emotion detection in real-life spoken dialogs recorded in call center. *Journal of Neural Networks*, 18(4):407-422.
- Paul Ekman. 1999. Patterns of emotions: New Analysis of Anxiety and Emotion. Plenum Press, New-York, NY.

- Barbara Di Eugenio and Michael Glass. 2004. The kappa statistic: A second look. *Computational Linguistics*, 30(1):95–101
- Mark Davies and Joseph Fleiss. 1982. Measuring agreement for multinomial data. *Biometrics*, 38(4):1047-1051.
- Alvan Feinstein and Domenic Cicchetti. 1990. High agreement but low Kappa: the problem of two paradoxes. *J. of Clinical Epidemiology*, 43:543-549
- Joseph L. Fleiss. 1971 Measuring nominal scale agreement among many raters. *Psychological Bulletin*, 76(5): 378–382
- Andrew Hayes. 2007. Answering the call for a standard reliability measure for coding data. *Communication Methods and Measures 1*, 1:77-89.
- Klaus Krippendorff. 2004. *Content Analysis: an Introduction to its Methodology*. Chapter 11. Sage: Thousand Oaks, CA.
- Klaus Krippendorff. 2004b. Reliability in Content Analysis: Some Common Misconceptions and Recommendations. *Human Communication Research*, 30(3): 411-433, 2004
- Klaus Krippendorff. 2008. Testing the reliability of content analysis data: what is involved and why. *In* Klaus Krippendorff, Mark Angela Bloch (Eds) *The content analysis reader*. Sage Publications. Thousand Oaks, CA.
- Klaus Krippendorff. 2009. Testing the reliability of content analysis data: what is involved and why. In Klaus Krippendorff, Mary Angela Bock. The Content Analysis Reader. Sage: Thousand Oaks, CA
- Marc Le Tallec, Jeanne Villaneau, Jean-Yves Antoine, Dominique Duhaut. 2011 Affective Interaction with a Companion Robot for vulnerable Children: a Linguistically based Model for Emotion Detection. In *Proc. Language Technology Conference 2011*, Poznan, Poland, 445-450.
- Brian MacWhinney. 2000. *The CHILDES project : Tools for analyzing talk*. 3rd edition. Lawrence Erlbaum associates Mahwah, NJ.
- Judith Muzerelle, Anaïs Lefeuvre, Emmanuel Schang, Jean-Yves Antoine, Aurore Pelletier, Denis Maurel, Iris Eshkol, Jeanne Villaneau. 2014. AN-COR_Centre, a large free spoken French coreference corpus: description of the resource and reliability measures. In Proc. LREC'2014 (submitted).
- Kimberly Neuendorf. 2002. *The Content Analysis Guidebook*. Sage Publications, Thousand Oaks, CA
- James Russell. 1980. A Circumplex Model of Affect, J. Personality and Social Psy., 39(6): 1161-1178.
- Klaus Scherer. 2005. What are emotions? and how can they be measured? *Social Science Information*, 44 (4):694–729.

- Björn Schuller, Stefan Steidl, Anto Batliner. 2009. The Interspeech'2009 emotion challenge. In *Proceedings Interspeech*'2009, Brighton, UK. 312:315.
- William Scott. 1955. Reliability of content analysis: the case of nominal scale coding. *Public Opinions Quaterly*, 19:321-325.
- Julius Sim and Chris Wright. 2005. The Kappa Statistic in Reliability Studies: Use, Interpretation, and Sample Size Requirements. *Physical Therapy*, 85(3):257:268.
- Mike Thelwall, Kevan Buckley, Georgios Paltoglou, Di Cai, Arvid Kappas. 2010. Sentiment strength detection in short informal text. *Journal of the American Society for Information Science and Technology*, 61 (12): 2544–2558.
- Peter Turney. 2002. Thumbs up or thumbs down? Semantic orientation applied to unsupervised classification of reviews, In *Proceedings ACL'02*, Philadelphia, Pennsylvania, 417-424.
- Werner Vach, 2005. The dependence of Cohen's kappa on the prevalence does not matter, *Journal of Clinical Epidemiology*, 58, 655-661).
- Rose-Marie Vassallo. 2004. *Comment le Grand Nord découvrit l'été*. Flammarion, Paris, France.
- Kees Vanderheyden. 1995. *Le Noel des animaux de la montagne*. Fairy tale available at the URL: http://www.momes.net/histoiresillustrees/contesde montagne/noelanimaux.html
- Ekaterina Volkova, Betty Mohler, Detmar Meurers, Dale Gerdemann and Heinrich Bülthoff. 2010. Emotional perception of fairy tales: achieving agreement in emotion annotation of text, In *Proceedings NAACL HLT 2010*. Los Angeles, CA.
- Theresa Wilson, Janyce Wiebe, Paul Hoffmann. 2005. Recognizing contextual polarity in phrase-level sentiment analysis. In *Proc. of HLT-EMNLP'2005*. 347-354.